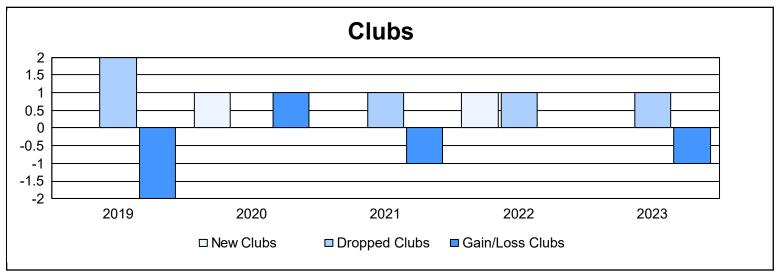
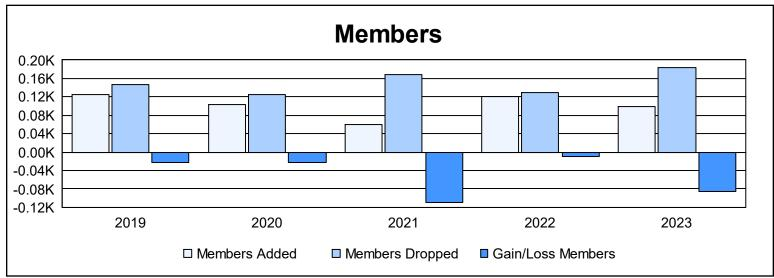
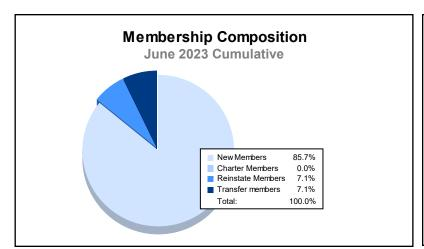
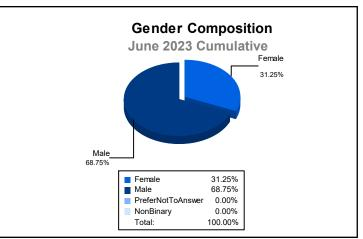
District 9 EC As of June 2023 Cumulative

Year	New Clubs	Dropped Clubs	Gain/ Loss Clubs	New Members	Charter Members	Reinstate Members	Transfer Members	Total Member Added	Total Members Dropped	Gain/ Loss Members
2018-2019	0	2	-2	98	13	6	7	124	147	-23
2019-2020	1	0	1	79	21	0	3	103	126	-23
2020-2021	0	1	-1	46	2	8	3	59	168	-109
2021-2022	1	1	0	92	21	5	3	121	130	-9
2022-2023	0	1	-1	84	0	7	7	98	183	-85
Average	0	1	-1	80	11	5	5	101	151	-50









MBR0065 Page 2 of 2 9/8/2023 4:12:49PM